MOEN[°]

Specifications

DESCRIPTION

- Metal construction with chrome finish
 R1/2 THD inlet connections
- Includes hand-held shower, wall bracket
- and 175cm long hose

OPERATION

- Lever style handle
- Pull-on / Push-off
- Temperature controlled through 110 degree arc of handle travel

FLOW



CARTRIDGE

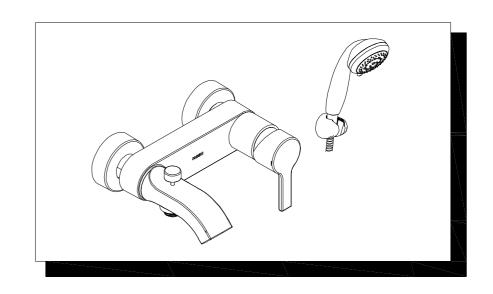
- Ceramic 35mm cartridge
 Nonmetallic / nonferrous and ceramic material

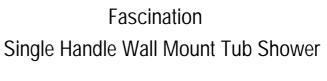
STANDARD

Designed to meet GB-18145 standard

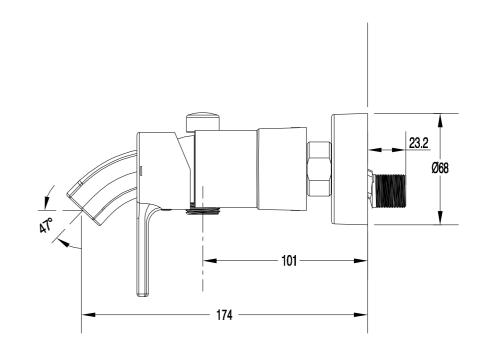
WARRANTY

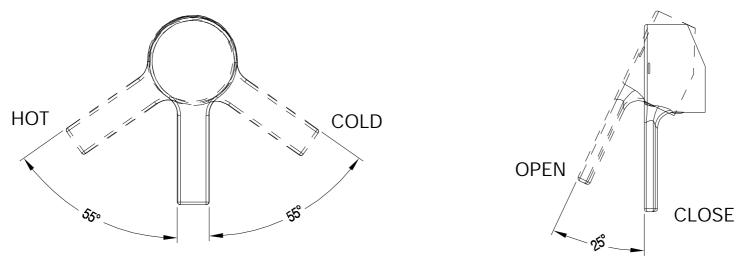
• 5 years limited warranty against leaks and drips





Model:63132





150±26 R1/2 THD

CRITICAL DIMENSION (DO NOT SCALE)

Rev 05/2011